FLEXIA DP



Designer : iOl Design



The ultimate platform for your unique urban lighting solution

Various designs, many configurations, one single DNA. FLEXIA is the ultimate platform to create your unique urban lighting solution. Focus on creating a unique ambiance for people living and visiting your spaces instead of dealing with non-stop constraints. With no technical limitations, more design consistency and the guarantee of the latest innovations, FLEXIA offers a versatile technological platform with refined aesthetics. FLEXIA incorporates a refined design with an advanced and interchangeable technology compatible with a circular economy. Ideal for large boulevards, city centres, public squares, bike paths and other urban outdoor areas, FLEXIA delivers a highquality lighting with design consistency and lowers the carbon footprint for towns and cities - creating a safe and attractive environment.





RESIDENTIAL STREETS







SOUARES & PEDESTRIAN AREAS























005

certification

FLEXIA DP | SUMMARY

Schréder

Concept

FLEXIA DP is a versatile suspended decorative luminaire, designed to provide the greatest modularity and easy customisation.

It is composed of an aluminum body sealed with a deep polycarbonate protector.

FLEXIA DP is part of the FLEXIA range and shares the same technical architecture for more consistency and interchangeability. It relies on the new LensoFlex[®]4 photometrical engine, developed on a concept of performance, dark-sky compliance (PureNight) and versatility, and use the same CR-Kit that regroups the LEDs, lenses, gear and electrical accessories on a tool-free removable unit. This standardisation of internal components enables an easier and more cost-effective management of spare parts. For aesthetic cohesion, FLEXIA DP integrates the same protector as the FLEXIA TOP, creating harmonious urban furniture.

Create remarkable lighting effects with FLEXIA DP accessories like Coppa and Quattro and give your city its own identity.

To simplify installation, FLEXIA DP is delivered pre-cabled. FLEXIA DP offers tool-free access to the gear compartment. For safety reasons, it includes an instant electrical disconnection on opening.

It is available with various connectivity options (NEMA or Zhaga), sensors and the FlexiWhite solution that adapts the colour temperature of the lighting to the need of the space and the moment.

Built with recyclable materials and with an architecture designed for easy service, FLEXIA DP is a role model for a circular economy.



FLEXIA DP can be customised with accessories to enhance your city's identity



FLEXIA DP is designed for suspended and side-entry mounting.

TYPES OF APPLICATION

- URBAN & RESIDENTIAL STREETS
- BIKE & PEDESTRIAN PATHS
- RAILWAY STATIONS & METROS
- CAR PARKS
- SQUARES & PEDESTRIAN AREAS

KEY ADVANTAGES

- State-of-the-art LED modular platform that can be endlessly customised
- Design consistency for all urban applications
- Various suspended mounting options
- Tool-free philosophy: opening, cabling and LED engine removal
- PureNight: dark-sky and low-glare lighting distributions
- FlexiWhite option for human-centric and nature-friendly scenarios
- Supplied pre-cabled to facilitate its installation
- Connected-ready for your future Smart city requirements
- Based on open and interoperable standards
- Compatible with the Schréder EXEDRA control platform
- Zhaga-D4i certified



FLEXIA DP includes an instant electrical disconnection on opening and a complete tool-free removable LED engine.



To remain as open and interoperable as possible, FLEXIA DP is available with both NEMA or Zhaga sockets and complies with the ZD4i standard.

FLEXIA DP | VERSIONS

Schréder

FLEXIA DP | Standard



FLEXIA DP | With Quattro accessory



FLEXIA DP | With Coppa accessory



FLEXIA DP | PHOTOMETRY

Schréder



LensoFlex[®]4

LensoFlex[®]4 maximises the heritage of the LensoFlex[®] concept with a very compact yet powerful photometric engine based upon the addition principle of photometric distribution. The number of LEDs in combination with the driving current determines the intensity level of the light distribution. With optimised light distributions and very high efficiency, this fourth generation enables the products to be downsized to meet application requirements with an optimised solution in terms of investment.

 ${\sf LensoFlex}^{\otimes}4$ optics can feature backlight control to prevent intrusive lighting, or a glare limiter for high visual comfort.

	4 .		
		1 117	
170		- (1, 1986) (Ma 7, 4896)	1 Crime 1
			1 5000

FLEXIA DP | CONTROL SYSTEMS

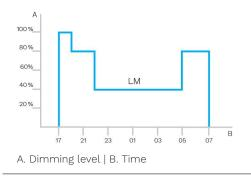
Schréder



Custom dimming profile

Intelligent luminaire drivers can be programmed with complex dimming profiles. Up to five combinations of time intervals and light levels are possible. This feature does not require any extra wiring.

The period between switching on and switching off is used to activate the preset dimming profile. The customised dimming system generates maximum energy savings while respecting the required lighting levels and uniformity throughout the night.





Daylight sensor / photocell

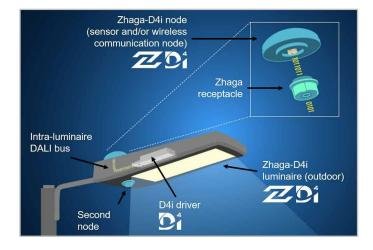
Photocell or daylight sensors switch the luminaire on as soon natural light falls to a certain level. It can be programmed to switch on during a storm, on a cloudy day (in critical areas) or only at nightfall so as to provide safety and comfort in public spaces.



FLEXIA DP Zhaga-D4i



The Zhaga consortium joined forces with the DiiA and produced a single Zhaga-D4i certification that combines the Zhaga Book 18 version 2 outdoor connectivity specifications with the DiiA's D4i specifications for intra-luminaire DALI.



Standardisation for interoperable ecosystems



As a founding member of the Zhaga consortium, Schréder has participated in the creation of, and therefore supports, the Zhaga-D4i certification program and the initiative of this group to standardise an interoperable ecosystem. The D4i specifications take the best of the standard DALI2 protocol and adapt it to an intra-luminaire environment but it has certain limitations. Only luminaire mounted control devices can be combined with a Zhaga-D4i luminaire.

According to the specification, control devices are limited respectively to 2W and 1W average power consumption.

Certification program

The Zhaga-D4i certification covers all the critical features including mechanical fit, digital communication, data reporting and power requirements within a single luminaire, ensuring plug-and-play interoperability of luminaires (drivers) and peripherals such as connectivity nodes.

Cost-effective solution

A Zhaga-D4i certified luminaire includes drivers offering features that had previously been in the control node, like energy metering, which has in turn simplified the control device therefore reducing the price of the control system.

FLEXIA DP | Schréder EXEDRA



Schréder

Schréder EXEDRA is the most advanced lighting management system on the market for controlling, monitoring and analysing streetlights in a userfriendly way.



Standardisation for interoperable ecosystems

Schréder plays a key role in driving standardisation with alliances and partners such as uCIFI, TALQ or Zhaga. Our joint commitment is to provide solutions designed for vertical and horizontal IoT integration. From the body (hardware) to the language (data model) and the intelligence (algorithms), the complete Schréder EXEDRA system relies on shared and open technologies. Schréder EXEDRA also relies on Microsoft Azure for cloud services, provided with the highest levels of trust, transparency, standards conformance and regulatory compliance.

Breaking the silos

With EXEDRA, Schréder has taken a technology-agnostic approach: we rely on open standards and protocols to design an architecture able to interact seamlessly with third-party software and hardware solutions. Schréder EXEDRA is designed to unlock complete interoperability, as it offers the ability to:

- control devices (luminaires) from other brands
- manage controllers and to integrate sensors from other brands
- connect with third-party devices and platforms

A plug-and-play solution

As a gateway-less system using the cellular network, an intelligent automated commissioning process recognises, verifies and retrieves luminaire data into the user interface. The self-healing mesh between luminaire controllers enables real-time adaptive lighting to be configured directly via the user interface. OWLET IV luminaire controllers, optimised for Schréder EXEDRA, operate Schréder's luminaires and luminaires from third parties. They use both cellular and mesh radio networks, optimising geographical coverage and redundancy for continuous operation.

Tailored experience



Schréder EXEDRA includes all advanced features needed for smart device management, real-time and scheduled control, dynamic and automated lighting scenarios, maintenance and field operation planning, energy consumption management and third-party connected hardware integration. It is fully configurable and includes tools for user management and multi-tenant policy that enables contractors, utilities or big cities to segregate projects.

A powerful tool for efficiency, rationalisation and decision making

Data is gold. Schréder EXEDRA brings it with all the clarity managers need to drive decisions. The platform collects massive amounts of data from end devices and, aggregates, analyses and intuitively displays them to help end-users take the right actions.

Protected on every side



Schréder EXEDRA provides state-of-theart data security with encryption, hashing, tokenisation, and key management practices that protect data across the whole system and its associated services. The whole platform is ISO 27001 certified. It demonstrates that Schréder EXEDRA meets the requirements for establishing, implementing, maintaining and continually improving security management.

Mobile App: any time, any place, connect to your street lighting



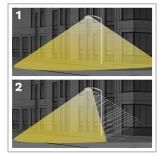
The Schréder EXEDRA mobile application offers the essential functionalities of the desktop platform, to accompany all types of operator on site in their daily effort to maximise the potential of connected lighting. It enables real-time control and settings, and contributes to effective maintenance.



With the PureNight concept, Schréder offers the ultimate solution for restoring the night sky without switching off cities, while maintaining safety and well-being for people and preserving wildlife. The PureNight concept guarantees that your Schréder lighting solution satisfies environmental laws and requirements. Welldesigned LED lighting has the potential to improve the environment in all respects.



Direct the light only where it is wanted and needed



1. Without backlight 2. With backlight

Schréder is renowned for its expertise in photometry. Our optics direct light only where it is wanted and needed. However, light trespass behind the luminaire might be a key concern when it comes to protecting a sensitive wildlife habitat or avoiding intrusive lighting towards buildings. Our fully integrated backlight solutions easily address this potential risk.

Protect wildlife



If not well designed, artificial lighting can badly affect wildlife. Blue light and excessive intensity can have a damaging effect on all types of life. Blue light radiation has the ability to suppress the production of melatonin, the hormome that contributes to the regulation of the circadian rhythm. It can also alter the behavioural patterns of animals including bats and moths, as it can change their movements towards or away from light sources. Schréder

favours warm white LEDs with minimal blue light, combined with advanced control systems including sensors. This enables permanent adaptation of the lighting to the real needs of the moment, minimising disturbance to the fauna and flora.

Choose a Dark Sky certified luminaire



The International Dark-Sky Association (IDA) is the recognised authority on light pollution. It provides leadership, tools and resources to industries and companies willing to reduce light pollution. The IDA's Fixture Seal of Approval programme certifies outdoor lighting fixtures as being Dark Sky Friendly. All products approved by this programme must comply with the following criteria:

- The light sources shall have a maximum correlated colour temperature of 3000K;

- Uplight allowance limited to 0.5% of total output, or 50 lumens, with no more than

10 lumens in the 90-100 degree UL zone;

- The luminaires must have a dimming capability to 10% of full rating;
- The luminaires must be equipped with a fixed mounting option;

- The luminaires must have Safety Certification by an independent laboratory.

This approved Schréder range of luminaires complies with these requirements.

Offer maximum visual comfort to people



Because of the lower installation height compared to road lighting, visual comfort is an essential aspect of urban lighting. Schréder designs lenses and accessories to minimise any type of glare (distracting, discomforting, disabling glare and blinding glare). Our design offices harness a range of possibilities to find the best solutions for each project and ensure that we provide a gentle light that delivers the best night-time experience.

GENERAL INFORMATION

GENERAL INFORMATION	N
Recommended installation height	4m to 12m 13' to 39'
FutureProof	Easy replacement of the photometric engine and electronic assembly on-site
Circle Light label	Score ≥90 - The product fully meets circular economy requirements
Driver included	No
CE mark	Yes
CB mark	No
ENEC certified	Yes
ENEC+ certified	Yes
UL certified	Yes
ROHS compliant	Yes
Dark Sky friendly lighting (IDA certification)	Yes
Zhaga-D4i certified	Yes
French law of December 27th 2018 - Compliant with application type(s)	a, b, e
BE 005 certified	Yes
UKCA marking	Yes

 \cdot Meets IDA Dark Sky requirements when equipped with a fixed mounting option.

· Meets IDA Dark Sky requirements when fitted with a clear protector

HOUSING AND FINISH

Housing	Aluminium
Optic	PMMA
Protector	Polycarbonate
Housing finish	Polyester powder coating
Standard colour(s)	AKZO grey 900 sanded
Tightness level	IP 66
Impact resistance	IK 09
Access for maintenance	Tool-less access to gear compartment

OPERATING CONDITIONS

Operating temperature range (Ta) -30°C up to +55°C / -22°F up to 131°F with wind effect

 \cdot Depending on the luminaire configuration. For more details, please contact us.

ELECTRICAL INFORMATION

Electrical class	Class 1 US, Class I EU, Class II EU
Nominal voltage	120-277V – 50-60Hz 220-240V – 50-60Hz 347V - 50-60Hz
Surge protection options (kV)	10 20
Electromagnetic compatibility (EMC)	EN 55015 / EN 61000-3-2 / EN 61000-3-3 / EN 61547
Control protocol(s)	1-10V, DALI
Control options	AmpDim, Bi-power, Custom dimming profile, Remote management
Socket	Zhaga (optional) NEMA 7-pin (optional)
Associated control system(s)	Schréder EXEDRA
OPTICAL INFORMATION	N
LED colour temperature	2200K (Warm White WW 722) 2700K (Warm White WW 727) 3000K (Warm White WW 730) 3000K (Warm White WW 830) 4000K (Neutral White NW 740)
Colour rendering index (CRI)	>70 (Warm White WW 722) >70 (Warm White WW 727) >70 (Warm White WW 730) >80 (Warm White WW 830) >70 (Neutral White NW 740)
ULOR	<3%

• Meets IDA Dark Sky requirements when fitted with LEDs of 3000K or less.

ULOR may be different according to the configuration. Please consult us.
ULR may be different according to the configuration. Please consult us.

bert may be anterent according to the configuration. I tease consult ac

LIFETIME OF THE LEDS @ TQ 25°C

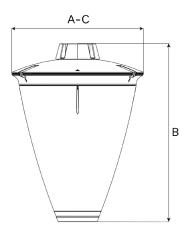
All configurations	100,000h - L95
--------------------	----------------

 \cdot Lifetime may be different according to the size/configurations. Please consult us.

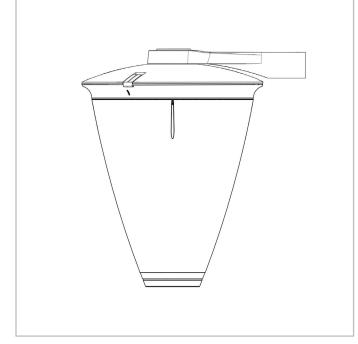
DIMENSIONS AND MOUNTING

AxBxC (mm inch)	504x682x504 19.8x26.9x19.8
Weight (kg lbs)	12.6 27.8
Aerodynamic resistance (CxS)	0.04
Mounting possibilities	Side-entry slip-over – Ø60mm
	Side-entry penetrating – Ø48mm
	Suspended 1" gas male
	Suspended 1" gas female
	Surface mounting
	Suspended ¾" gas

· For more information about mounting possibilities, please consult the installation sheet.



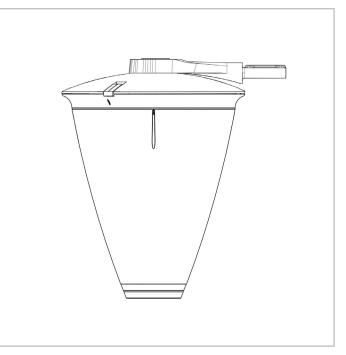
FLEXIA DP | Side-entry enclosing Ø60mm mounting (L2)



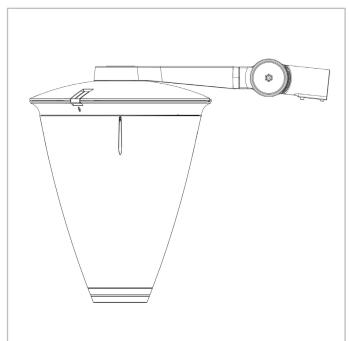
FLEXIA DP | Side-entry 40X40 square direct mounting (E1)



FLEXIA DP | Side-entry penetrating spigot Ø48mm (L3)

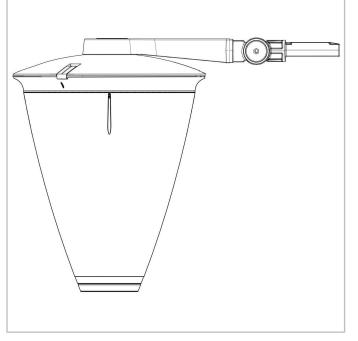


FLEXIA DP | Knuckle joint side-entry enclosing Ø60mm mounting (A6)

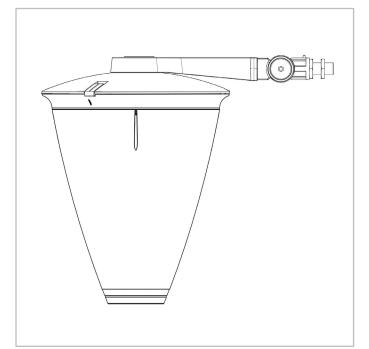


Schréder

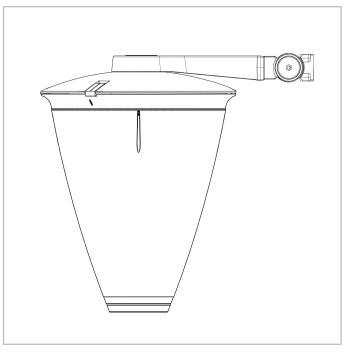
FLEXIA DP | Knuckle joint side-entry penetrating Ø48mm spigot (A5)



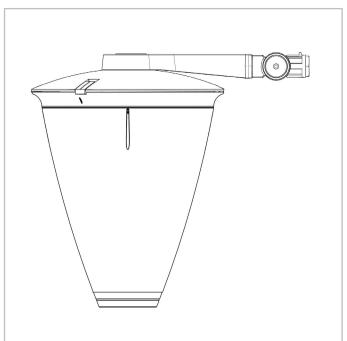
FLEXIA DP | Knuckle joint 1" gas male side entry mounting (A3)



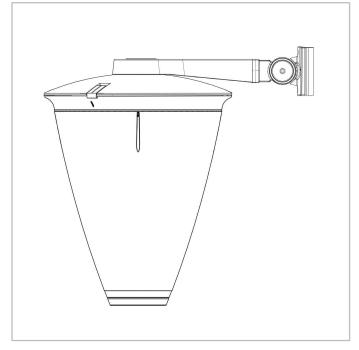
FLEXIA DP | Knuckle joint side-entry 60X50 square mounting (A2)



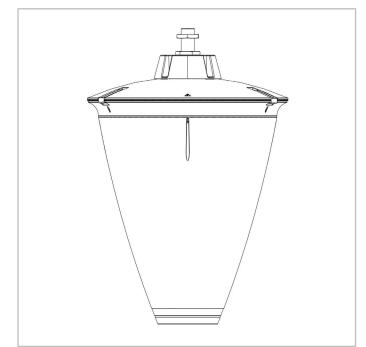
FLEXIA DP | Knuckle joint 1" gas female side entry mounting (A4)



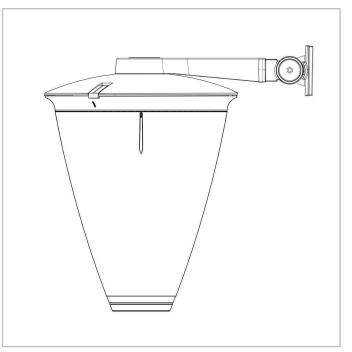
FLEXIA DP | Knuckle joint surface mounting



FLEXIA DP | Suspended with fixed 1" gas male FLEXIA DP | Suspended with fixed 1" gas



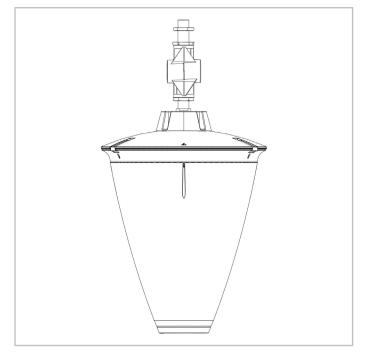
FLEXIA DP | Knuckle joint rear bracket mounting (WM)



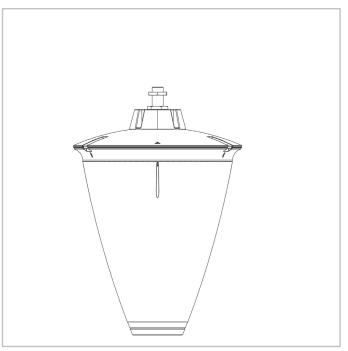
female enclosing mounting (S3)



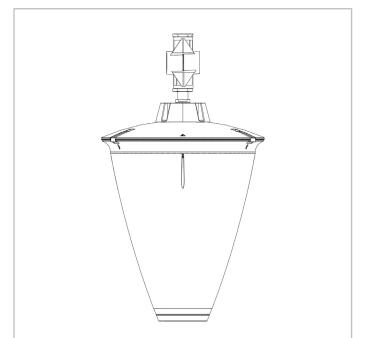
FLEXIA DP | Suspended with knuckle joint 1" gas male mounting (S4)

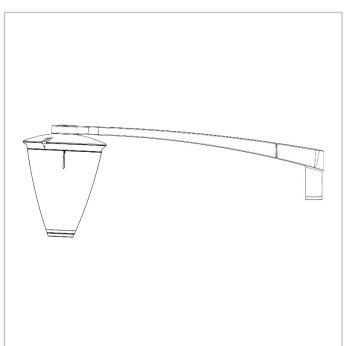


FLEXIA DP | Suspended and knuckle joint 1" gas female enclosing mounting (S5) FLEXIA DP | Suspended with fixed 3/4" gas (S6)



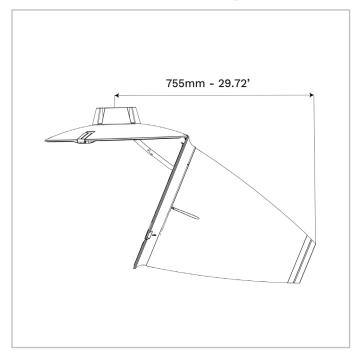
FLEXIA DP | SOFIA bracket (F0)





FLEXIA DP | MOUNTING OPTION(S)

FLEXIA DP | Luminaire opening clearance



FLEXIA DP | PERFORMANCE



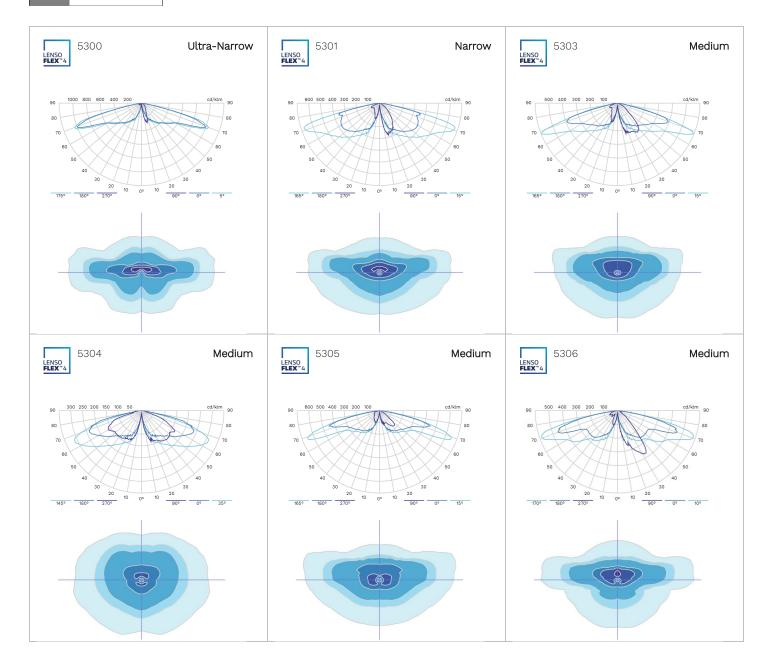
	Luminaire output flux (lm)								Power		Luminaire		
		White 722		White 727		White 730		White 830		l White 740	Consumption (W)		efficacy (lm/W)
Number of LEDs	Min	Max	Min	Max	Min	Max	Min	Max	Min	Max	Min	Max	Up to
10	600	2300	700	2500	700	2700	700	2500	800	3000	7	22	146
20	1200	6300	1400	7000	1500	7600	1400	7000	1600	8200	13	66	160
30	1900	7200	2100	8100	2200	8700	2100	8100	2400	9400	19	67	166
40	2500	9500	2800	10700	3000	11500	2800	10700	3300	12400	25	89	168

Tolerance on LED flux is \pm 7% and on total luminaire power \pm 5 %

FLEXIA DP | LIGHT DISTRIBUTIONS

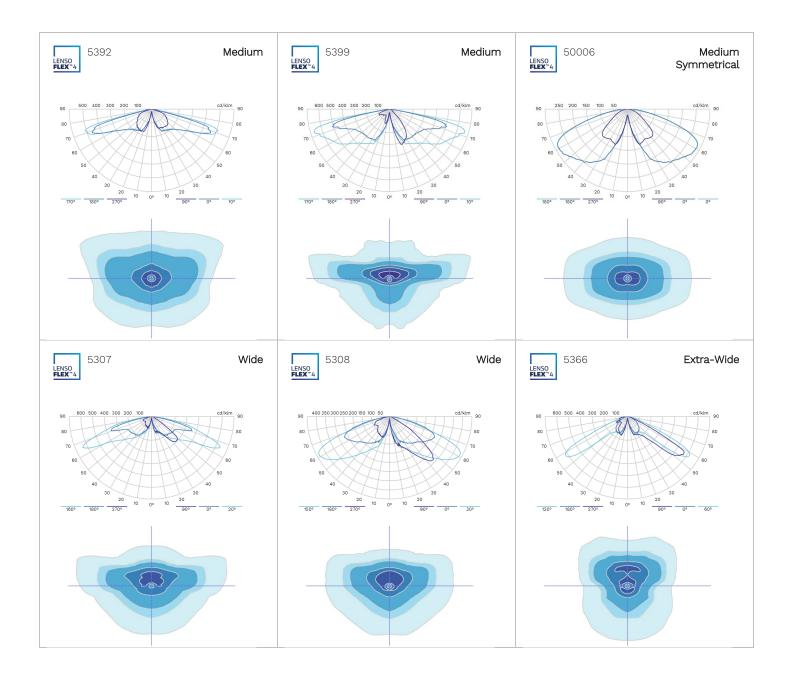
Schréder

tenso FLEX™4



FLEXIA DP | LIGHT DISTRIBUTIONS

Schréder



FLEXIA DP | LIGHT DISTRIBUTIONS

Schréder

